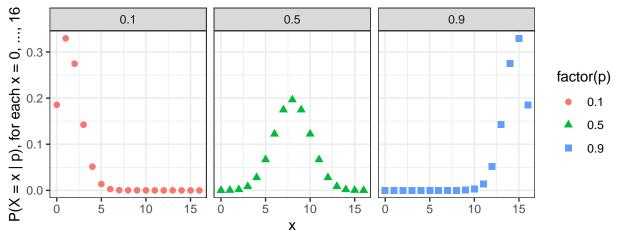
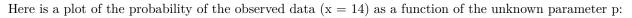
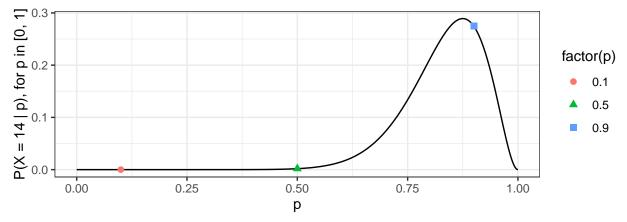
Friend or Foe Plots

January 27, 2020



Here is a plot of the probability mass functions for our three values of p:





Here is a plot of the log of the probability of the observed data (x = 14) as a function of the unknown parameter p:

